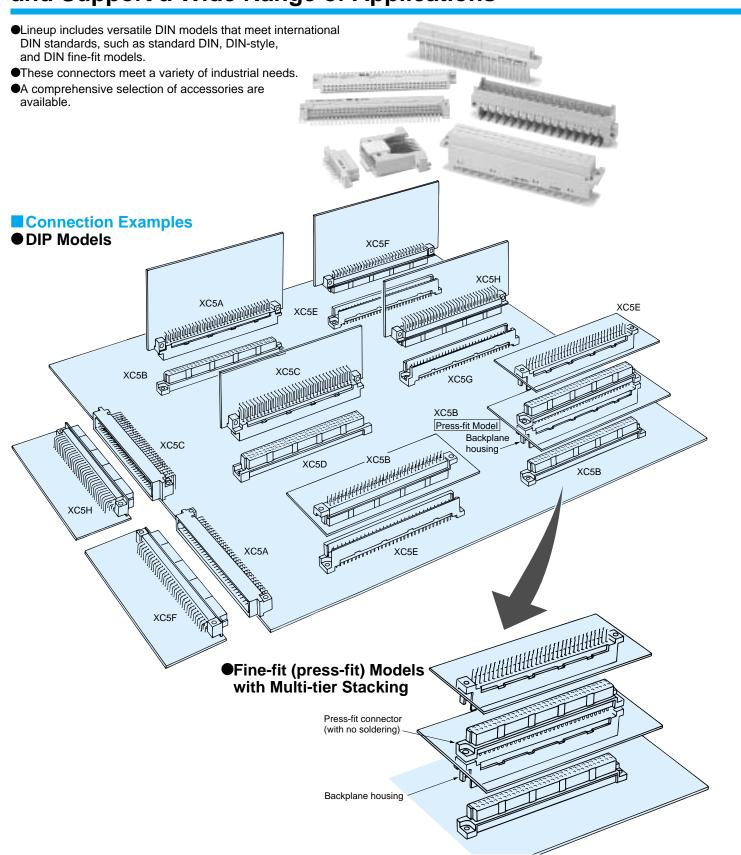
XC5/XC6/XC7/XC2/XC4

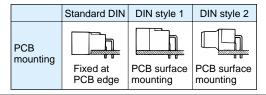
DIN Connectors Series

A Wide Variety of High-density Connectors Conform to International Standards, are Highly Reliable, and Support a Wide Range of Applications



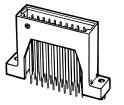
■A wide variety of DIN connectors are available in addition to the following models.

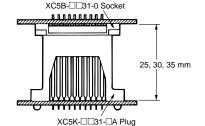
XC5 DIN-style Connectors THE THE PARTY OF T



 Designed for PCB surface mounting and ideal for automatic soldering.

XC5K High-profile Stacking Connectors

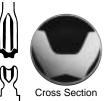




 Corresponding to a stacking height of 25, 30, or 35 mm.





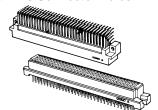


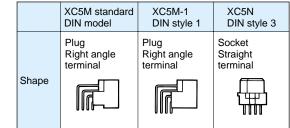
■ Construction of Solderless Connecting Part (Fine-fit Part)

The cross section is in the shape of the letter W. The two points on the bottom work as guide rails, preventing the pins from becoming twisted. The fin parts on the upper part change shape to fit into the through hole of the PCB.

- Press-fitted to PCBs and so soldering or cleaning is required.
- Mounting method more efficient than manual soldering.
- Ideal for backplane systems.

XC5M DIN Connectors in 4 Lines with 128 Connector Poles

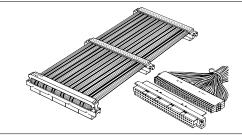




• Multi-pole connectors in 4 lines with 128 poles based on the DIN concept.

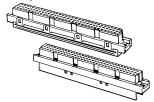


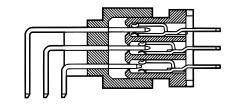




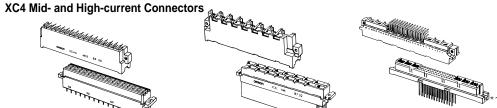
- Ideal for connecting to a variety of bus lines for rack systems. Allow backplanes to be
- constructed with ease.
- Models with 96 connector poles and models with 64 connector poles and a center-holed construction are available.

XC7 Sequence Connectors





- Active lines can be connected to daughter boards after connecting power lines, and can be disconnected before disconnecting the power lines. High reliability ensured with an
- engagement length of 4 mm and the durability to withstand 5,000 insertions.
- Three-step sequential operation.
- Carry 6 to 40 A for PCB-to-PCB or PCB-to-wire applications.



*1(high frequency model available)

XC5/XC6/XC7/XC2/XC4 **DIN Connectors Series**

■Ordering Information

●XC5 DIN Connectors

| | XC5A 2-Row Plugs (DIN-B Standard Models) | XC5B 2-Row Sockets (I | DIN-B Standard Models) | XC5E DIP Plugs (DIN-Q Reverse Models) | |
|--------------------|---|----------------------------|-------------------------------------|---------------------------------------|--------------------------------------|
| Shape | Right angle terminal XC5A-□□22 | Straight terminal XC5B-□21 | Straight wrapping terminal XC5B-□23 | Straight terminal XC5E-□□21 | Straight wrapping terminal XC5E-□□23 |
| Number of contacts | 20,32,44,50,64,100 | 20,32,44,50,64,100 | | 20,32,44,50,64,100 | |

| | XC5F 2-Row Sockets (DIN-Q Reverse Models) | XC5C 3-Row Plugs (DIN-C Standard Models) | XC5D 3-Row Sockets (I | DIN-C Standard Models) |
|--------------------|--|---|-----------------------------|--------------------------------------|
| Shape | Right angle terminal XC5F-□□22 | Right angle terminal XC5C-□□22 | Straight terminal XC5D-□□21 | Straight wrapping terminal XC5D-□□23 |
| Number of contacts | 20,32,44,50,64,100 | 32,48,64,96 | 32,48 | ,64,96 |

| | XC5G 3-Row Plugs (D | XC5H 3-Row Sockets (DIN-R Reverse Models) | |
|--------------------|----------------------------|--|--------------------------------|
| Shape | Straight terminal XC5G-□21 | Straight wrapping terminal XC5G-□□23 | Right angle terminal XC5H-□□22 |
| Number of contacts | 48,6 | 4,96 | 48,64,96 |

●XC5 DIN Connectors (Twin-contact Model)

| | | XC5A 2-Row Plugs (DIN Style 1) | XC5B 2-Row Sockets (DIN-style Compatible Models) | XC5E 2-Row Plugs (DIN Style 2) | XC5F 2-Row Sockets (DIN Style 2) |
|---|--------------------|-----------------------------------|--|--|----------------------------------|
| | Shape | Right angle terminal XC5A-□□82-1 | Straight terminal XC5B-□31-0(with coding key) XC5B-□31-3 | Straight terminal XC5E-□ 81-2 XC5E-□ 81-3 * | Right angle terminal XC5F-□□32-2 |
| | | | | The state of the s | |
| Į | Number of contacts | 20,24,26,30,32,44,50,60,64,90,100 | 10,14,16,20,24,26,30,32,40,44,50,60,64,80,90,100 | 10*,14*,20,24*,30,32,40*,44,50,60,64,80,90,100 | 20,30,32,40,44,50,60,64,90,100 |

| | XC5K High-profile Stacking Plugs | XC5C 3-Row Plugs (DIN Style 1) | XC5D 3-Row Sockets (DIN Style Compatible) | XC5H 3-Row Sockets (DIN Style 1) |
|--------------------|---|-----------------------------------|--|-------------------------------------|
| | XC5K-□□31-4A with 35-mm-pitch Straight terminal XC5K-□□31-3A with 30-mm-pitch Straight terminal XC5K-□□31-2A with 25-mm-pitch Straight terminal | Right angle terminal XC5C-□□82-1 | Straight terminal XC5D-□□31-0 | Right angle terminal XC5H-□□32-1 |
| | | | | |
| Number of contacts | 16,20,32 | 64,96 | 64,96 | 64,96 |

●XC5 DIN Connectors (Fine-fit, W-shaped terminal type)

| | XC5B 2-Row Sockets | XC5E 2-Row Plugs | XC5D 3-Row Sockets | XC5G 3-Row Plugs |
|--------------------|-------------------------------------|-------------------------------------|-------------------------------------|-------------------------------------|
| | (DIN-B Fine-fit, W-terminal Models) | (DIN-Q Fine-fit, W-terminal Models) | (DIN-C Fine-fit, W-terminal Models) | (DIN-R Fine-fit, W-terminal Models) |
| Shape | Straight terminal | Straight terminal | Straight terminal | Straight terminal |
| | XC5B-□2P-1140 *1 | XC5E-□□2P-1140 *1 | XC5D-□□2P-1140 *1 | XC5G-□□2P-1140 *1 |
| | XC5B-□2P-1131 *2 | XC5E-□□2P-1131 *2 | XC5D-□□2P-1131 *2 | XC5G-□□2P-1131 *2 |
| | XC5B-□2P-1132 *3 | XC5E-□□2P-1132 *3 | XC5D-□□2P-1132 *3 | XC5G-□□2P-1132 *3 |
| | | | | |
| Number of contacts | 32,64,100 | 32,64,100 | 48,64,96 | 48,64,96 |

^{*1:} Terminal type/ Straight, 4mm *2: Terminal type/ Straight, 13mm *3: Terminal type/ Straight, 17mm

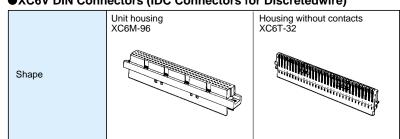
●XC5 DIN Connectors (4-Rows and 128 Contacts type)

| | XC5M | XC5N 4-Row Sockets | |
|--------------------|--|--|---|
| Shape | Standard DIN Right angle type terminal XC5M-0222 | DIN Style Right angle terminal XC5M-0222-1 | DIN Style 3 Straight terminal XC5N-0221 |
| Number of contacts | | 128 | 128 |

●XC6 DIN Connectors (Cable Connecting type)

| | 3.91.7 | | | | |
|--------------------|--|---------------------------|--------------------------------------|---------------------------|--|
| | XC6D Center-holed 2-Row Flat Cables (DIN-C Models) | | XC6H 3-Row Flat Cable (DIN-C Models) | | |
| | Socket XC6D-6421 | Strain relief XC6T-644 | Socket XC6H-9621 | Strain relief XC6T-644 | |
| Shape | | | | F | |
| | | | | | |
| Number of contacts | 64 | | 96 | | |

●XC6V DIN Connectors (IDC Connectors for Discretedwire)



XC5/XC6/XC7/XC2/XC4

DIN Connectors Series

■Ordering Information

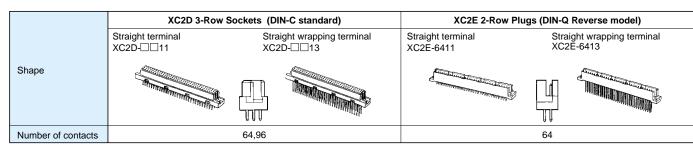
●XC7 DIN Socket Sequence Connectors

| | XC7A 2-Row Plugs | XC7B 2-Row Sockets | XC7C 3-Row Plugs | XC7D 3-Row Sockets |
|--------------------|--|---|--|---|
| Shape | Right angle terminal XC7A- 42-N001 *1 XC7A- 42-N003 *2 | Straight terminal XC7B-□□41-N001 *1 XC7B-□□41-N003 *2 | Right angle terminal XC7C-9642-N001 *1 XC7C-9642-N003 *2 | Straight terminal XC7D-9641-N001 *1 XC7D-9641-N003 *2 |
| Number of contacts | 64,90,100 | 64,90,100 | 96 | 96 |

^{*1:}N001→Normal *2:N003→ Sequence

●XC2 DIN Connectors

| | XC2A 2-Row Plugs (DIN-B standard models) | XC2B 2-Row Sock | ets (DIN-B standard models) | XC2C 3-Row Plugs (DIN-C standard models) |
|--------------------|--|--|--------------------------------------|--|
| | Right angle terminal XC2A-6412 | Straight terminal XC2B-6411 | Straight wrapping terminal XC2B-6413 | Right angle terminal XC2C-□□12 |
| Shape | | The state of the s | | |
| Number of contacts | 64 | | 64 | 64,96 |

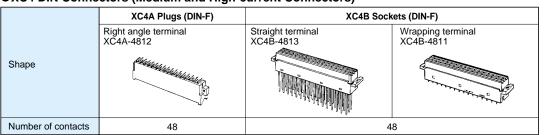


| | XC2F 2-Row Sockets (DIN-Q Reverse model) | XC2G 3-Row Plu | gs (DIN-R Reverse model) | XC2H 3-Row Sockets (DIN-R Reverse model) |
|--------------------|--|--|--------------------------------------|--|
| | Right angle terminal XC2F-6412 | Straight terminal XC2G-□□11 | Straight wrapping terminal XC2G-□□13 | Right angle terminal XC2H-□□12 |
| Shape | | The state of the s | | |
| Number of contacts | 64 | | 64,96 | 64,96 |

●XC4 DIN types

| e // e / | | | | | | | | |
|--|--------|--------|--------|--------|--------|--|--|--|
| Models | XC4G/H | XC4E/F | XC4A/B | XC4K/L | XC4M/N | | | |
| DIN | D | E | F | Н | М | | | |
| Shape | | o c à | | Ų Ų | | | | |

●XC4 DIN Connectors (Medium and High-current Connectors)



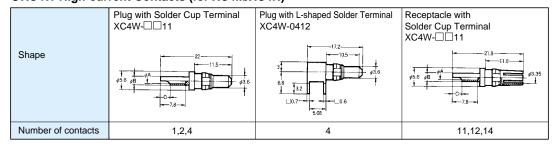
| Shape | XC4E Plugs (DIN-E) | XC4F Sockets (DIN-E) | XC4G Plugs (DIN-D) | XC4H Sockets (DIN-D) |
|--------------------|--------------------------------|-----------------------------|--|-----------------------------|
| | Right angle terminal XC4E-□□12 | Wrapping terminal XC4F-□□13 | Right angle terminal XC4G-3212 | Wrapping terminal XC4H-3213 |
| | | | E CONTRACTOR OF THE PARTY OF TH | |
| Number of contacts | 32,48 | 32,48 | 32 | 32 |

| | XC4K Plugs (DIN-H) | XC4L Sockets (DIN-H) | XC4L Sockets(with Fastening Terminals)(DIN-H) |
|--------------------|--------------------------------|-----------------------------|---|
| Shape | Right angle terminal XC4K-1542 | Straight terminal XC4L-1541 | with Fasten Terminal XC4L-1546 |
| Number of contacts | 15 | 15 | 15 |

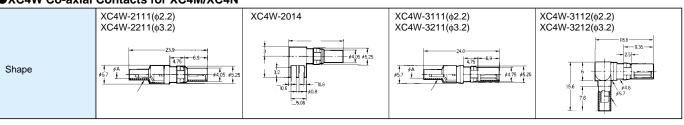
| | XC4M Plugs (DIN-M) | XC4N Sockets (DIN-M) |
|--------------------|--------------------------------|--------------------------------------|
| | Right angle terminal XC4M-□□12 | Straight wrapping terminal XC4N-□□13 |
| Shape | | |
| Number of contacts | 2/78, 4/60, 6/42 * | 2/78, 4/60, 6/42 * |

^{*:} contacts/ Number of signal circuit poles

●XC4W High-current Contacts (for XC4M/XC4N)



●XC4W Co-axial Contacts for XC4M/XC4N



19